


Exercise Program For: Ankle Sprain Exercises

Date: 11/23/2020

Page: 1



Stretch Gastroc uni standing

- · Stand facing wall, hands on wall.
- Step forward with foot of uninvolved leg, leaning hips toward wall.
- Keep rear leg straight with heel on floor.

Perform 1 set of 3 repetition(s), twice a day.

Hold exercise for 20 Seconds. Rest 30 Seconds between sets.

Stretch Gastroc/Soleus bil standing

- Stand with balls of feet on a step, using banister to steady yourself.
- Keeping knees slightly bent, gently lower heels.


Special Instructions:


Progress to performing with straight knees.

Perform 1 set of 3 repetition(s), twice a day.

Hold exercise for 20 Seconds.

Rest 30 Seconds between sets.





AROM ankle alphabet

- Slowly move foot, spelling the alphabet.
- Do not let hip or knee move.

Perform 2 sets, twice a day.

Rest 1 Minute between sets.

Issued By: Dr. Geoffrey Van Thiel


These exercises are to be used only under the direction of a licensed, qualified professional or after consulting your physician.



Exercise Program For: Ankle Sprain Exercises

Date: 11/23/2020

Page: 2



AROM ankle bil inv/ever

- · Sit with heels on floor.
- Feet should be about 8 inches apart.
- Move feet inward toward one another and back out.
- · Repeat.


Perform 2 sets of 20 repetition(s), twice a day.


AROM ankle circum

- Sit with knee bent.
- · Move foot in circles clockwise.
- · Move foot in circles counterclockwise.

Special Instructions:

Be sure leg or knee does not move, insure motion occurs at Perform 2 sets of 20 repetition(s), twice a day.





AROM ankle DF bil stand

- Stand with both feet shoulder distance apart.
- · Raise up on heels.
- · Lower and repeat.

Perform 3 sets of 15 repetition(s), twice a day.


Rest 1 Minute between sets.

Issued By: Dr. Geoffrey Van Thiel



Exercise Program For: Ankle Sprain Exercises Date: 11/23/2020

Page: 3



AROM ankle PF bil stand

- Stand, using chair for balance.Raise up on toes, through full range.
- Return to start position and repeat.

Perform 2 sets of 15 repetition(s), twice a day.

Rest 1 Minute between sets.

AROM stance uni balance eyes open

- · Stand on firm surface with arms at side.
- Lift on leg and balance on one leg.

Special Instructions:

If needed to maintain balance, raise arms out away from Perform 3 sets of 1 minute(s), twice a day.

Rest 1 Minute between sets.

